

The Aruba EdgeConnect SD-WAN edge platform powers a self-driving wide area network for cloud-first enterprises

A SEA CHANGE IS UPON US

A sea change is upon us, and that sea change is the migration of applications to the cloud. While every enterprise's digital transformation journey is unique, industry experts estimate that up to 70 percent of applications have already migrated to the cloud. According to a recent global Frost & Sullivan survey¹, 62 percent of respondents will already have deployed Software-as-a-Service (SaaS) applications and 82 percent of respondents will host workloads in Infrastructureas-a-Service (IaaS) data centers. While many enterprises continue their cloud migration, some have already moved 100 percent of their application instances to SaaS and IaaS and have ceased operating their own data centers.

In a recent RightScale survey², 81 percent of 997 respondents have a multi-cloud strategy and are already running applications in three or more different clouds. Not only are applications distributed across multiple locations and multiple clouds, users must be able to access them from any device and from anywhere. However, traditional router-based networking approaches weren't designed for the agile cloud era, complicating the task of connecting users to applications.

THE ROUTER-CENTRIC WAN MODEL HAS HIT THE WALL

While the majority of enterprises have moved applications and IT infrastructure to the cloud, many have yet to realize the full promise of the cloud. According to the RightScale survey, optimizing cloud spend was a top initiative for 58 percent of respondents in 2018, however those same respondents estimated an average of 30 percent wasted cloud spend. In fact, 85 percent of organizations assert that they are years away from realizing the expected benefits of the cloud³, citing monthly cloud application disruptions and networks that can't keep pace with demands. The underlying reason is that the cloud has caused the fundamental nature of applications and network traffic patterns to change.

The traditional router-centric wide area network (WAN) architecture was designed when all applications were hosted in enterprise data centers; there was no cloud. In a routercentric model, all traffic is routed from branch offices to the data center. With the emergence of the cloud, applications are no longer centralized. But traditional routers require enterprises to inefficiently route all applications from branch offices back to the data center instead of directly to SaaS and IaaS from branch sites, and this impairs application performance. The requirement to backhaul is due either to an inflexible architecture and/or security requirements that dictate advanced inspections that conventional routers lack the functionality to perform.

In the new multi-cloud era, enterprises are faced with an entirely new set of challenges. They are struggling to determine how to:

- Use the internet to connect users directly to cloud applications for the best performance
- Continuously deliver a high quality of experience for every business-critical app
- Keep up with changes to their WAN without configuring and administering device-by-device
- Deliver new applications to 100s or 1000s of sites, across multiple clouds, in 10 percent of the time
- Continuously monitor all applications and WAN services to know which issues to focus on across 1000s of sites
- Reduce human errors in a complex and ever-changing environment
- Deliver significantly more bandwidth at the WAN edge, for the same budget
- Ensure their WAN is never a roadblock and always keeps pace with the business
- Protect their business when the cloud is open, accessible and everything is connected

Unfortunately, today's choices weren't designed for the cloud era, and as a result force compromise. Enterprises struggle trying to stretch the old router-centric WAN — it's too cumbersome and complicated. Even basic SD-WAN solutions which emerged as an alternative, are a step in the right direction, but they too fall well short of the goal of the fully automated business-driven networks that enterprises require in today's cloud-era. There is a better way forward.

THE IMPERATIVE: SHIFT TO A BUSINESS-FIRST NETWORKING MODEL

A business-first networking model is a top down approach. It is one in which the network conforms to the business in contrast to the legacy router-centric approach where applications — and the business — must conform to the constraints imposed by the network. The device-centric model starts from the bottom up with the deployment of routers (and usually discrete firewalls) at every branch location. This generally requires on-site IT expertise and always require manual, device-by-device configuration and management. Any changes that arise when adding a new application or changing a QoS or security policy, once again requires manuallyreconfiguring every router at every branch in the network. Re-programming is time consuming and




Table 1: A comparison between a router-centric model and a business-first model

requires utilizing a complex, cumbersome command line interface (CLI).

With a business-first networking model, IT centrally orchestrates QoS and security policies for groups of applications based on business intent. The configuration is programmed automatically to 100s or 1000s of locations across the network. From that point onwards, the network automatically and continuously connects users directly and securely to applications delivering optimum performance. Through real-time monitoring of applications and WAN services, a business-driven network automatically "learns" of any changes in network conditions that might impact application performance — packet loss, latency, jitter. It then automatically "adapts" to give every application the network and security resources it needs to deliver the highest quality of experience to users.

BUSINESS-FIRST NETWORKING MODEL VS. BASIC SD-WAN

In the past few years, the industry has seen more than 60 companies market SD-WAN as part of their offerings. Most include basic SD-WAN features such as the ability to use multiple forms of transport, dynamic path selection,

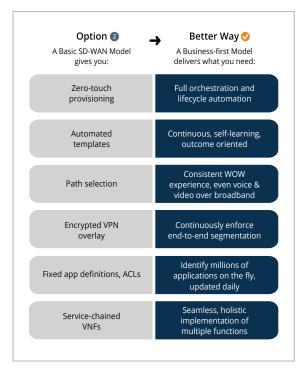


Table 2: A comparison between a basic SD-WAN model and a business-first model



centralized management, zero-touch provisioning and encrypted connections. However, they do not deliver on the vision of a business-first networking model. A businessdriven SD-WAN follows the tenets of the top down, businessfirst networking model described earlier. There are some key differences:

Lifecycle Orchestration and Automation — Most basic SD-WAN offerings provide some level of zero-touch provisioning. However, most do not provide full end-to-end orchestration of all WAN edge functions such as routing, security services including service chaining to advanced third-party security services and WAN optimization. A business-first networking model provides automated orchestration and lifecycle management of all WAN functions. When the enterprise deploys a new application or when a QoS or security policy change is required, a business-first networking model centrally configures and implements the required changes to the WAN in a few hours instead of weeks or months.

Continuous self-learning — A basic SD-WAN solution steers traffic according to pre-defined rules, usually programmed via templates. However, to deliver optimal application performance under any network condition, a business-driven SD-WAN continuously monitors and selflearns the state of the network to deliver optimal application performance, even when network changes, congestion or impairments occur. A self-learning SD-WAN not only detects a resource deterioration or an outage, for example a WAN transport service or even a third-party cloud security service, it automatically remediates to keep traffic flowing while maintaining continuous compliance with business policy.

Consistent Quality of Experience — A key benefit of an SD-WAN solution is the flexibility to actively use multiple forms of WAN transport. A basic solution can direct traffic on an application basis down a single path, and if that path fails, or is underperforming, it can dynamically redirect to a better performing link. However, with many basic solutions, failover times around outages measures in the tens of seconds or longer, often resulting in perceptible — and annoying — application interruption. A business-driven SD-WAN more intelligently monitors and manages transport services. It has the ability to overcome the problems of packet loss, latency and jitter to deliver the highest levels of application performance and quality of experience to users, even when WAN transport services are impaired. A business-driven

SD-WAN handles a total transport outage seamlessly and provides imperceptible, sub-second failovers that don't interrupt business-critical applications such as voice and video communications.

End-to-end Segmentation — While basic SD-WANs provide the equivalent of a VPN service, a business-driven SD-WAN provides more comprehensive, end-to-end security capabilities. In addition to supportinga stateful zone-based firewall within the platform, the SD-WAN platform should orchestrate and enforce **end-to-end segmentation** spanning the LAN-WAN-Data Center. Centrally configured security policies are far more consistent — due to far fewer human errors — than with a device-centric WAN model or a basic SD-WAN model that often require configuring policies deviceby-device. If a policy requires a change, it is programmed once with a business-driven SD-WAN and pushed to 100s or even 1000s of nodes across the network, providing a significant increase in operational efficiency.

Direct internet breakout to cloud applications — Many basic SD-WANs provide some application classification capabilities based on fixed definitions and manually scripted ACLs to send SaaS and IaaS traffic directly across the internet. This approach might work fine when initially deployed, but cloud applications change constantly. A business-driven SD-WAN must keep pace by continuously adapting to these changes, doing so with daily application definition and IP address updates. If they are not updated, the application breaks, users are disrupted and satisfaction and productivity deteriorates.

Holistic unification of all WAN edge functions — The WAN edge consists of a number of network services and functions including routing, WAN optimization, a multitude of security services, connectivity to DNS servers, application and network performance monitoring, load balancing and more. Many of these network services or functions are well-suited to be unified within a single SD-WAN platform. However, more sophisticated functions often require specialized technologies. To support all of the WAN edge requirements at branch offices, the SD-WAN should be able to automatically orchestrate with network functions provided by industry segment leaders. This requires not only extensive business partnerships but often times, custom developments that simplify and streamline the integration of network functions with the SD-WAN platform.



WHY ARUBA EDGECONNECT SD-WAN

With more than 2,000 production deployments, customers have identified four unique areas of business value as the reasons they've chosen the **Aruba EdgeConnect** unified SD-WAN platform. The platform enables customers to build a unified WAN edge that is business-driven, delivers the highest quality of experience, continuously adapts to changing business needs and network conditions. It is designed to enable enterprises to fully realize the transformational promise of the cloud.



Figure 1: Forward-thinking executives choose the Aruba EdgeConnect SD-WAN platform

BUSINESS-DRIVEN SD-WAN

By deploying the Aruba EdgeConnect SD-WAN edge platform, application performance, security and routing are dictated by top-down business policies, not bottoms-up technology constraints. Enterprises ensure that the priorities of their business are always reflected in the way the network delivers applications to users. Business intent dictates application QoS and security policies. Business intent also drives the way network resources are applied to match the business criticality of every application.

The Aruba EdgeConnect SD-WAN architectural model utilizes virtual WAN overlays based on business requirements (business intent overlays) for every class of application. Once overlays and their associated policies have been defined via **Aruba Orchestrator**, configurations are pushed to all sites across the network. At that point, traffic handling is fully automated to optimally route — or steer — applications based on pre-configured parameters. Aruba EdgeConnect continuously learns about any network condition changes and automatically adapts traffic handling to maintain continuous compliance to application QoS and security policies.

HIGHEST QUALITY OF EXPERIENCE

Leveraging technologies that continuously learn, adapt and automate how traffic is directed across the WAN, the Aruba EdgeConnect platform delivers the highest quality of experience for both end users and IT. End users enjoy always-consistent, always-available application performance, including the highest quality of voice and video, across any combination of transport services, including cost-effective consumer broadband services. With capabilities including **adaptive local internet breakout**, **path conditioning** and the optional **Aruba Boost** WAN optimization performance pack, Aruba enables IT to keep users satisfied and productive.

Centralized orchestration simplifies the implementation of changes, minimizes human errors and enables faster troubleshooting so that IT can be more responsive to the business. With high application performance and availability and automated network resiliency, even when underlying transports experience disruptions or outages, Aruba EdgeConnect frees IT to reclaim their nights and weekends — and to contribute to more strategic digital transformation initiatives instead of just "keeping the lights on."

CONTINUOUS ADAPTATION

Through advancements in machine-learning, Aruba is going beyond automation and templates to enable customers to build a self-driving wide area network that gets smarter every day. The Aruba EdgeConnect platform automates real-time response, eliminating the impact of brownouts and blackouts as continuous monitoring and analytics detect changing conditions and trigger immediate adjustments.

Basic SD-WANs can break out some cloud applications by manually scripting ACLs which rely on the overhead of constant, manual updates to address application definition changes. The applications themselves change as new features are added, and the IP addresses utilized by common SaaS applications are updated frequently. However, when application definitions or IP addresses change, a basic SD-WAN will revert to backhauling traffic it can not classify, resulting in degraded cloud application performance. Aruba adaptive internet breakout automates application definitions and IP address updates daily for more than 10,000 SaaS applications and 300 million web domains. With Aruba adaptive internet breakout, users can always connect to any application without manual intervention from IT.



UNIFIED PLATFORM

The Aruba EdgeConnect SD-WAN edge platform was designed from the ground up as a single system. It unifies SD-WAN, firewall, segmentation, routing, WAN optimization and application visibility and control in one centrally managed platform. This is in contrast to competitive offerings that merely integrate key branch wide area network functions through service chaining.

Aruba EdgeConnect also supports rapid deployment with flexible hardware, software and cloud delivery models that are interoperable through full and open APIs. And, Aruba allows enterprises to leverage existing investments, through service chaining to ecosystem partners, including industry leading security, cloud and service providers. In fact, Aruba supports the broadest security and cloud **partner ecosystem** with leaders including Check Point, Forcepoint, McAfee, Netskope, Palo Alto Networks, Symantec and Zscaler; cloud providers including Azure, AWS, Google Cloud and Oracle Cloud Infrastructure.. In addition, more than a dozen service providers deliver fully managed or co-managed SD-WAN service offerings powered by the Aruba EdgeConnect SD-WAN edge platform.

CENTRALIZED ORCHESTRATION

The foundation or the brains of the Aruba EdgeConnect SD-WAN edge platform is Aruba Orchestrator. Aruba Orchestrator centrally defines business intent overlays that dictate how applications are delivered across the wide area network. From a single pane of glass, IT can quickly define quality of service policies, security policies, failover prioritization and service chaining to third-party network and security services. Once policies have been defined, they are automatically pushed to 100s or 1000s of sites without the need to manually program individual devices or send IT experts out into the field. With Aruba Orchestrator a new application or a policy change can be configured, provisioned and deployed in a matter of hours instead of days, weeks or months.

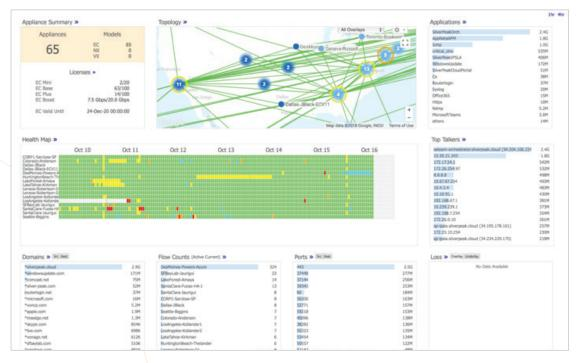


Figure 2: Real-time and historical monitoring and analytics simplify SD-WAN administration and accelerate troubleshooting



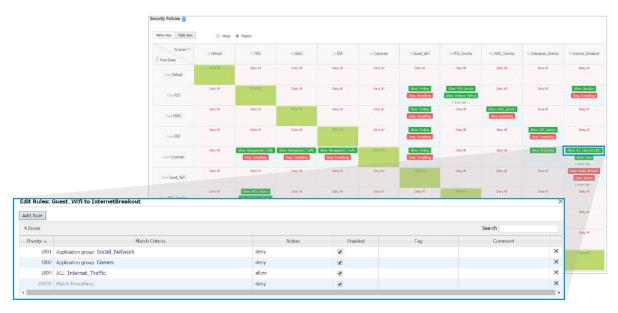


Figure 3: Centrally defined end-to-end segmentation ensures consistent security policy enforcement

Aruba Orchestrator also provides historical and real-time dashboards displaying a wealth of metrics for network health, application performance, network performance, WAN transport service performance and more. It provides complete observability — or visibility — of your entire wide-area network from a single pane of glass, enabling faster troubleshooting and comprehensive reporting.

DELIVERING THE HIGHEST QUALITY OF EXPERIENCE

To ensure customer networks always run at their optimal levels of performance and availability, Aruba provides a fully insourced, 24 x 7 x 365, "follow-the-sun" support model. A global network of spares depots provides rapid response should a hardware replacement be needed. Aruba provides complementary SD-WAN training and offers several industryrecognized certifications.

PRESENTED TO YOU BY AN ARUBA SOLUTION PROVIDER



Laketec works with organization headquartered in Northeast Ohio with locations distributed across the US. With the use of the Aruba Edge Services Platform, Laketec can assist organizations with multiple locations looking to secure their edge and simplifying their branch locations deployments.

www.laketec.com Phone Number: 440.575.6025 Email: mburns@laketec.com



© Copyright 2021 Hewlett Packard Enterprise Development LP. The information contained herein is subject to change without notice. The only warranties for Hewlett Packard Enterprise products and services are set forth in the express warranty statements accompanying such products and services. Nothing herein should be construed as constituting an additional warranty. Hewlett Packard Enterprise shall not be liable for technical or editorial errors or omissions contained herein.

RSO_Shift-to-Business-First-Networking-Model_Laketec_SK_100121

Contact us at www.arubanetworks.com/contact